Pre-Owned Equipment

WASTE EQUIPMENT CONVEYOR: Refurbished

1300mm Wide



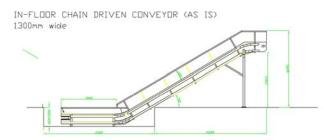
Chain driven conveyor: Swan Neck

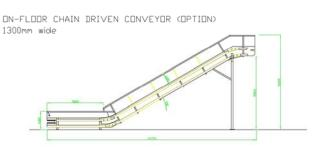
- Overall conveyor length of 12mts
- Swan Neck top section
- Horizontal loading section 3mts
- Inclined section at 30⁰
- YOM 2003

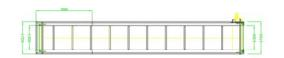
Construction

- Chain link 125mm with 60 x 75mm flanged rollers
- Heavy duty rubber belting
- Steel flight bars 65mm
- Support Bars 75x40mm
- · Paint colour
- Blue RAL 5012 and Yellow RAL 1016
- Drive Motor-Gearbox.

This conveyor can be used in-floor or on-floor.













(Photographs prior to refurbishment)

